

SATERN Job Aid

SATERN Admin Lead Job Aid for Navigating Between Environments Updated December 1, 2020

	Task C - Accessing Your Learning Page from Your SATERN Admin Page 3
	Task B - Accessing SATERN Admin Page from Your Learning Page2
	Task A - Logging Into the Learning Page2
Tasks:	Click the following links to access the needed instruction:
Purpose:	This job aid provides instructions for you to navigate between the SATERN Home page, Learning Plan, and SATERN Admin page.
Audience:	This job aid is for use by National Aeronautics and Space Administration (NASA) personnel with Administrator access to the System for Administration, Training, and Educational Resources for NASA (SATERN).

Task A - Logging into the Learning Page

Go to <u>satern.nasa.gov</u> and click the **Launch SATERN** button.

Figure 1: Launch SATERN Button

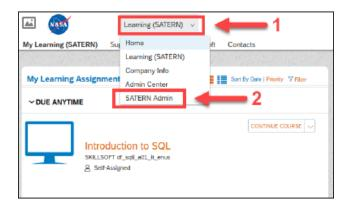


Your My Learning (SATERN) page is displayed.

Task B - Accessing SATERN Admin Page from Your Learning Page

From the My Learning (SATERN) page, click the Learning (SATERN) drop-down menu, and select the SATERN Admin option.

Figure 2: SATERN Admin Option

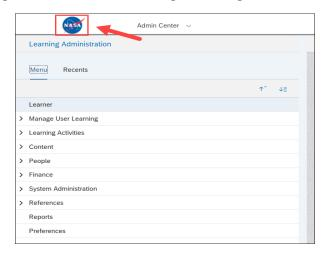


Your SATERN Admin page is displayed.

Task C - Accessing Your Learning Page from Your SATERN Admin Page

1. In the upper-left-hand corner of the page, click the **NASA** icon.

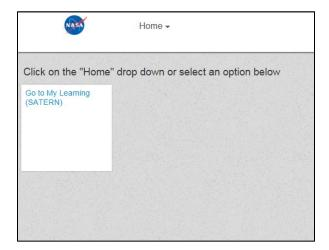
Figure 3: SATERN Admin Page Showing NASA Icon



Your Human Capital Management (HCM)

Home page is displayed as shown in the following figure:

Figure 4: HCM Home Page



Click the **Home** drop-down menu and select the **Learning (SATERN)** option.

Figure 5: Learning (SATERN) Option



Your My Learning (SATERN) page is displayed.